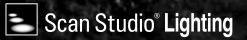
# 





I

Scan Studio Lighting ApS Damgaardvej 2 Dk-5500 Middelfart

Tel.: +45 63 41 88 88 Fax: +45 63 41 88 00

l@scanstudio.dk www.scanstudiolighting.dk



Flexible light in your home by Scan Studio Lighting



Multiple light settings







## MAGNETLINE

- Silver matt or chrome coloured iron rails with magnetic flexibility
- Easily click on and off your pendants, spots, etc.







# **ONE** ROOM

Multiple Light settings







## **PROLINE 230V**

 Aluminium rails available in three colours: Black / White / Silver







FLOOR AND TABLE LAMPS ..... 110












1











PAGE 24

PAGE 26





















🚬 Scan Studio<sup>®</sup> Lighting













# INTRODUCT



## ABOUT US

#### SCAN STUDIO LIGHTING

We are a Danish company that are passionate about lighting. Since we started 30 years ago it has been our ambition to make flexible quality lighting, design that lasts - simple and clean. And to introduce daylight into your home.

We have designed and built the magnetic system (Magnetline and Microline). We have a deep technical expertise in light. To add the extra design look and feel we cooperate with leading Danish pendant and lamp designers.

The catalogue is divided into three parts.

- Orange part: Magnetic rail flexibility (12V).
- Turqoise part: Proline rail (230V).
- Grey part: Other light products that we also offer like table lamps, plafonds, etc.

You are always welcome to contact us with your questions and specific needs. Please enjoy!



## WHY MAGNETIC 12V

#### MAGNET & MICROLINE - BY SCAN STUDIO LIGHTING

Easily click on and off your lights and pendants (no electrician needed).

A transformer changes the electric power into 12V - which makes it touchable and completely save.

Timeless look and Danish design by Scan Studio Lighting.

The rails can be angled in many ways – and can even be mounted on sloping walls.

Contact us for your specific measurements and we will help you design your rail system.

See page 14.



## WHY PROLINE 230V

#### - BY SCAN STUDIO LIGHTING

Electric power, 230V, the standard system for most homes. No transformer is needed. Turn off all electric power whenever you wish to change the spot light and pendants in your rail system.

This rail system comes in three colours: Black, silver and white.

The rails can be angled in 90 degree bends and only on regular surfaces.

Contact us for your specific measurements and we will help you design your rail system.

See page 78.

Contact us for your specific ceiling measurements, and we will help you design your unique flexible rail system.

Scan Studio Lighting / Damgaardvej 2 / DK-5500 Middelfart Tel. +45 63 41 88 88 / Fax. +45 63 41 88 00 I@scanstudio.dk / www.scanstudiolighting.dk



## OTHER LIGHTING PRODUCTS

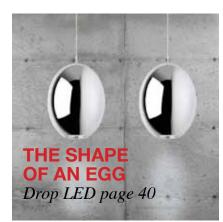
LED DOWNLIGHTS, PLAFONDS, WALL, TABLE, PENDANTS AND FREE STANDING LAMPS – BY SCAN STUDIO LIGHTING

Plafonds, wall lamps and other lights matching the Scan Studio designs. Here you find the extras that makes it possible to combine the pendants used in either the magnetic or regular rail systems with e.g. a free standing lamp.

You are always welcome to contact us with your specific needs.

See page 102.

## DESIGNED TO FIT YOUR HOME




















# MAGNETIC LIGHT 12V

- designed for everyday life







Magnetline by Scan Studio Lighting



## EASILY CLICK YOUR LIGHTING ON AND OFF – MAGNETLINE AND MICROLINE SYSTEMS

## MAGNETIC AND FLEXIBLE SOLUTION

MAGNETLINE IS THE MOST EXPANDED MODULE IN OUR RANGE. IT FITS ALL INTERIORS (INCLUDING MOISTY ROOMS). A LOT OF DIFFERENT PENDANTS AND SPOTS TO CHOOSE FROM; AS LONG AS IT FITS THE 12V SYSTEM. GET INSPIRED ON THE FOLLOWING PAGES.

#### THE MAGNETIC MICROLINE SYSTEM

FOR SMALLER AREAS; LIKE GLASS DISPLAY CABINETS; WE OFFER THE MICROLINE SOLUTION. IT IS SIMILAR TO THE MAGNETLINE, JUST SMALLER! ONLY TINY SPOTS FIT THIS SYSTEM.



#### LED AND HALOGEN SPOTS 12V

The spots are designed by Scan Studio Lighting.

Contact us for further details.

Scan Studio Lighting ApS Tel.: +45 63 41 88 88 I@scanstudio.dk www.scanstudiolighting.dk





## SPOTS ARE ON

9



Mac I LED Magnet for Magnetline Dimensions: 180 x 150 mm Energy efficiency category: A 6 W, 2800° K, 354 Lumen Art.-No. version 2-224-01-3 chrome 2-224-01-9 silver matt

Mac II LED Magnet for Magnetline Dimensions: 380 x 160 mm Energy efficiency category: A 2 x 6 W, 2800° K, 2 x 358 Lumen Art.-No. version 2-224-00-3 chrome 2-224-00-9 silver matt


TransformerHalogen 60 W / LED 48 W (see fig. A)Art.-No.version6-610-12-3chrome6-610-12-9silver matt

Halogen 150 W / LED 120 W (see fig. B) Art.-No. version 6-610-13-3 chrome

6-610-13-9 silver matt









## MAGNETIC AND FLEXIBLE





 Ledion 6 W LED Magnet (see fig. A)

 for Magnetline

 Height: 120 mm

 6 W, 2800° K, 267 Lumen

 Art.-No.
 version

 2-224-02-3
 chrome

 2-224-02-9
 silver matt

Eta LED Magnet (see fig. B) for Magnetline Height: 120 mm Energy efficiency category: A 3 W, 3000°/2700° K, 180 Lumen Art.-No. version 2-232-02-3 chrome 2-232-02-9 silver matt

Spot Magnet LED Basic (see fig. C)for Magnetline2 Optics included 10° and 18°Dimensions: 80 x 60 mmArt.-No.2-220-02-3chrome

#### Transformer

 Halogen 60 W / LED 48 W (see fig. D)

 Art.-No.
 version

 6-610-12-3
 chrome

 6-610-12-9
 silver matt


Halogen 150 W / LED 120 W (see fig. E) Art.-No. version 6-610-13-3 chrome

6-610-13-9 silver matt









## ROOM LIGHT WITH NEW DESIGN



Ledion 7 W LED Magnet (see fig. A) for Magnetline, DIMMABLE Height: 120 mm Energy efficiency category: A 7 W, 2800° K, 267 Lumen Art.-No. version 2-224-02-3 chrome 2-224-02-9 silver matt

Mercur LED Magnet (see fig. B) for Magnetline, DIMMABLE Height: 70 mm, Socket: GU5,3 Energy efficiency category: A 7 W, 3000° K, 410 Lumen

 Art.-No.
 version

 2-227-03-3
 chrome

 2-227-03-9
 silver mat

**Polo LED Magnet** (see fig. C) for Magnetline, **DIMMABLE** Height: 185 mm, Socket: GU5,3 Energy efficiency category: A

 7 W, 3000° K, 410 Lumen

 Art.-No.
 version

 2-227-04-3
 chrome


 2-227-04-9
 silver matt

Transformer Magnet 105 Wtrack max. 2 m, DIMMABLE (see fig. D)Art.-No.version6-610-10-3chrome6-610-10-9silver matt

Transformer Magnet 150 Wtrack max. 2 m, DIMMABLE (see fig. E)Art.-No.version6-610-11-3chrome6-610-11-9silver matt

other LED transformers see page 22





## ROOM LIGHTING WITH DESIGN

9

**Edge LED Magnet** for Magnetline. Soft stylish room light Height max.: 280 mm Energy efficiency category: A

### 4 W, 2800° K, 224 Lumen

ArtNo.	version
2-232-03-1	white
2-232-03-3	chrome
2-232-03-9	silver matt

#### Transformer

 Halogen 60 W / LED 48 W (see fig. A)

 Art.-No.
 version

 6-610-12-3
 chrome

 6-610-12-9
 silver matt


 Halogen 150 W / LED 120 W (see fig. B)

 Art.-No.
 version

 6-610-13-3
 chrome

6-610-13-9 silver matt







## HOT AND GOLD



**Spot Naples LED** for Magnetline. Height of glass: 90 mm Diameter of glass: Ø 70 mm Energy efficiency category: A

5 W, 2800° K, 276 Lumen

ArtNo.	version
2-229-01-3	white / chrome
2-229-02-3	black / chrome
2-229-03-3	chrome / chrome

2-229-01-9 white / silver matt 2-229-02-9 black / silver matt

#### Transformer

 Halogen 60 W / LED 48 W (see fig. A)

 Art.-No.
 version

 6-610-12-3
 chrome

 6-610-12-9
 silver matt


## Halogen 150 W / LED 120 W (see fig. B)

 Art.-No.
 version

 6-610-13-3
 chrome

 6-610-13-9
 silver matt







## HAND BLOWN GLASS

#### Spot Unica Mini LED

for Magnetline. Made of hand-blown glass. Each glass is unique and signed by the glass artist. Available in several colours, call us for more info. Height of glass: 110 mm Diameter of glass: Ø 100 mm Energy efficiency category: A

#### 5 W, 2800° K, 276 Lumen

ArtNo.	version
2-227-01-3	white / chrome
2-227-01-9	white / silver

2-227-02-3	black / chrome
2-227-02-9	black / silver

#### Transformer

Halogen 60 W / LED 48 W (see fig. A)	
ArtNo. version	
6-610-12-3	chrome
6-610-12-9	silver matt


## Halogen 150 W / LED 120 W (see fig. B)

 Art.-No.
 version

 6-610-13-3
 chrome

 6-610-13-9
 silver matt







## CHOOSE YOUR UNIQUE COLOUR

9





#### Spot Mini Queen

for Magnetline. Made of hand-blown glass. Each glass is unique and signed by the glass artist. Height of glass: 60 mm Diameter of glass: Ø 80 mm Energy efficiency category: B - D Socket: GY6,35 max. 12 V/50 W

2-221-71-3	white / chrome
2-221-72-3	black / chrome
2-221-73-3	green / chrome
2-221-71-9	white / silver matt
2-221-72-9	black / silver matt
2-221-73-9	green / silver matt



## HAND BLOWN GLASS



**Spot Unica Mini** for Magnetline. Made of hand-blown glass. Each glass is unique and signed by the glass artist. Height of glass: 110 mm Diameter of glass: Ø 100 mm Energy efficiency category: B - D Socket: GY6,35 max. 12 V/50 W

 Art.-No.
 version

 2-274-04-1-3
 white / chrome

 2-274-04-2-3
 black / chrome

2-274-04-1-9 white / silver matt 2-274-04-2-9 black / silver matt



## SPOT ON EVERYDAY LIFE

9



chrome

Spot Eleven Magnet

for Magnetline Dimensions: 360 x 100 mm Energy efficiency category: A<sup>+</sup>- D Socket: 2 x G 53 max. 12 V/35 W for AR 111

 Art.-No.
 version

 2-225-25-3
 chrome

 2-225-25-9
 silver matt



silver matt



## MAGNETIC AND FLEXIBLE

7





#### Eta Magnet

for Magnetline Height: 70 mm Energy efficiency category: A<sup>+</sup>- D Socket: GU5,3 max. 12 V/50 W

## Art.-No. version 2-221-12-3 chrome 2-221-12-9 silver matt

#### Magnet Basic

for Microline and Magnetline Dimensions: 110 x 160 mm Energy efficiency category: A<sup>+</sup>- D Socket: GY6,35 max. 12 V/3 5W

**Art.-No. version** 2-220-01-3 chrome

2-220-01-9 silver matt



## TURN MY HEAD





Polo Magnet for Magnetline Height: 185 mm Energy efficiency category: A<sup>+</sup>- D Socket: GU5,3 max. 12 V/50 W Alu Att.-No. version 2-221-40-3 chrome 2-221-40-9 silver matt

#### Spot Cool Magnet

for Magnetline Crystal glass Dimensions: 50 x 50 x 50 mm Energy efficiency category: A<sup>+</sup>- D Socket: G4 max. 12 V/ 20W

 Art.-No.
 version

 2-221-33-3
 clear / chrome

 2-221-33-9
 clear / silver matt



## SPOT LIGHT ARE ON



**Spot Mini Focus Magnet** for Magnetline Height of glass: 65 mm Diameter of glass: Ø 60 mm Energy efficiency category: B - D Socket: GY6,35 max. 12 V/50 W

ArtNo.	version
2-221-11-3	white / chrome
2-221-11-9	white / silver matt

#### Malou Magnet

for Magnetline Height: 130 mm, Diameter: Ø 60 mm Energy efficiency category: A<sup>+</sup>- D Socket: GU5,3 max. 12 V/35 W

Art.-No.version2-221-01-3white / chrome2-221-01-9white / silver matt







### LED AND HALOGEN PENDANTS 12V THREE POSSIBILTIES

All pendants are adaptable on three different mounting designs.



Magnet adapter for the Magnetline system

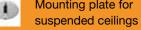


Decorative transformer Halogen for surface mounted lamps

Decorative transformer LED



for surface mounted lamps Mounting plate for



The metal Parts are available in a chrome or silver matt surface.

Contact us for further details.

Scan Studio Lighting ApS Tel.: +45 63 41 88 88 I@scanstudio.dk www.scanstudiolighting.dk





### THE SHAPE OF AN EGG

### Pendant Drop LED

Adaptable to Magnet adapter, plate for installation through ceiling cut out, Decotrafo.

Height: 150 mm Diameter: Ø 115 mm Energy efficiency category: A

**6 W, 2800°K, 350 Lumen Art.-No.** version 2-224-06-3 chrome

TransformerHalogen 60 W / LED 48 W (see fig. A)Art.-No.version6-610-12-3chrome6-610-12-9silver matt


 Value
 Value
 Version

 6-610-13-3
 chrome

 6-610-13-9
 silver matt

Deco-Trafo LED 9 W (see fig. C)







### INSPIRED BY HEAD LIGHTS



### **Pendant Eye LED**

Adaptable to Magnet adapter, plate for installation through ceiling cut out, Decotrafo. Available in several colours, call us for more info.

Height: 230 mm Diameter: Ø 120 mm Energy efficiency category: A

#### 6 W, 2800° K, 276 Lumen

 Art.-No.
 version

 2-224-05-2
 black

 2-224-05-3
 chrome

#### Transformer

 Halogen 60 W / LED 48 W (see fig. A)

 Art.-No.
 version

 6-610-12-3
 chrome


 6-610-12-9
 silver matt

### Halogen 150 W / LED 120 W (see fig. B) Art.-No. version 6-610-13-3 chrome

6-610-13-9 silver matt

### Deco-Trafo LED 9 W (see fig. C)







### FEELS LIKE MUSIC





Pendant Tube LED

Adaptable to Magnet adapter, plate for installation through ceiling cut out, Decotrafo.

Height: 410 mm Diameter: Ø 40 mm Energy efficiency category: A

#### 3 W, 3000° K, 122 Lumen

 Art.-No.
 version

 2-224-04-2
 black

 2-224-04-3
 chrome

 2-224-04-9
 silver matt

#### Transformer

 Halogen 60 W / LED 48 W (see fig. A)

 Art.-No.
 version

 6-610-12-3
 chrome

 6-610-12-9
 silver matt

 Halogen 150 W / LED 120 W (see fig. B)


 Art.-No.
 version

 6-610-13-3
 chrome

6-610-13-9 silver matt
------------------------

### Deco-Trafo LED 9 W (see fig. C)







### UNIQUE HANDBLOWN GLASS

EACH PIECE IS UNIQUE AND MADE BY A GLASS ARTIST IN DENMARK. CONTACT US FOR YOUR SPECIFIC COLOUR NEEDS.



### TRANSPARENT GLASS LIGHTING



## **P**

**Pendant Unica Single LED** Adaptable to Magnet adapter, plate for installation through ceiling cut out, Decotrafo.

Made of hand-blown glass. Each glass is unique and signed by the glass artist. Available in several colours, call us for more info.

Height of glass: ca. 150 mm Diameter of glass: Ø ca. 150 mm Energy efficiency category: A

### 5 W, 2800°K, 276 Lumen

,	,
ArtNo.	version
2-234-01-3	white / chrome
2-234-02-3	black / chrome
0 0 2 4 0 1 0	white / silver mat

2-234-01-9 white / silver matt 2-234-02-9 black / silver matt

### Transformer

 Halogen 60 W / LED 48 W (see fig. A)

 Art.-No.
 version

 6-610-12-3
 chrome


 6-610-12-9
 silver matt

#### Halogen 150 W / LED 120 W (see fig. B) Art.-No. version 6-610-13-3 chrome

0 0 1 0 1 0 0	011101110
6-610-13-9	silver matt

### Deco-Trafo LED 9 W (see fig. C)







### GLASS LIGHTING



**Pendant Unica Mini Single LED** Adaptable to Magnet adapter, plate for installation through ceiling cut out, Decotrafo.

Made of hand-blown glass. Each glass is unique and signed by the glass artist. Available in several colours, call us for more info.

Height of glass: ca. 110 mm Diameter of glass: Ø ca. 100 mm Energy efficiency category: A

#### 5 W, 2800° K, 276 Lumen Art.-No. version

2-230-01-3 white / chrome 2-230-02-3 black / chrome

2-230-01-9 white / silver matt 2-230-02-9 black / silver matt

#### Transformer

 Halogen 60 W / LED 48 W (see fig. A)

 Art.-No.
 version

 6-610-12-3
 chrome


 6-610-12-9
 silver matt

#### Halogen 150 W / LED 120 W (see fig. B) Art.-No. version 6-610-13-3 chrome

6-610-13-3 chrome 6-610-13-9 silver matt

#### Deco-Trafo LED 9 W (see fig. C)







### TRANSPARENT AND GLASS LIGHTING

P

1



### Pendant Queen 160 LED

Adaptable to Magnet adapter, plate for installation through ceiling cut out, Decotrafo.

Made of hand-blown glass. Each glass is unique and signed by the glass artist. Available in several colours, call us for more info.

Height of glass: ca. 160 mm Diameter of glass: Ø ca. 160 mm Energy efficiency category: A

### 6 W, 2800°K, 341 Lumen

ArtNo.	version
2-227-07-3	white / chrome
2-227-07-2	white / black
2-227-07-9	white / silver matt

2-227-08-3 black / chrome 2-227-08-2 black / black 2-227-08-9 black / silver matt

#### Transformer

 Halogen 60 W / LED 48 W (see fig. A)

 Art.-No.
 version

 6-610-12-3
 chrome

 6-610-12-9
 silver matt


### Halogen 150 W / LED 120 W (see fig. B) Art.-No. version 6-610-13-3 chrome

6-610-13-9 silver matt Deco-Trafo LED 9 W (see fig. C)

### Art.-No. version 6-607-09-3 chrome

6-607-09-9 silver matt







### GLASS LIGHTING

10



### Pendant Queen LED

Adaptable to Magnet adapter, plate for installation through ceiling cut out, Decotrafo.

Made of hand-blown glass. Each glass is unique and signed by the glass artist. Available in several colours, call us for more info.

Height of glass: ca. 135 mm Diameter of glass: Ø ca. 120 mm Energy efficiency category: A

### 5 W, 2800°K, 276 Lumen

Art.-No.version2-227-05-3white / chrome2-227-05-9white / silver matt

2-227-06-3 black / chrome 2-227-06-9 black / silver matt

#### Transformer

 Halogen 60 W / LED 48 W (see fig. A)

 Art.-No.
 version

 6-610-12-3
 chrome


 6-610-12-9
 silver matt

### Halogen 150 W / LED 120 W (see fig. B) Art.-No. version 6-610-13-3 chrome

6-610-13-9 silver matt

#### Deco-Trafo LED 9 W (see fig. C)







### CLEAN AND CLASSIC MEDIUM

۲





**Pendant Unica Single** Adaptable to Magnet adapter,

plate for installation through ceiling cut out, Decotrafo.

Made of hand-blown glass. Each glass is unique and signed by the glass artist. Available in several colours, call for more info.

Height of glass: ca. 150 mm Diameter of glass: Ø ca. 150 mm Energy efficiency category: B - D Socket: GY6,35 max. 12 V/50 W

ArtNo.	version
2-271-01-3	white / chrome
2-271-02-3	black / chrome
2-271-01-9	white / silver matt
2-271-02-9	black / silver matt

### CLEAN AND CLASSIC MINI

9 0

### Pendant Unica Mini

Adaptable to Magnet adapter, plate for installation through ceiling cut out, Decotrafo.

Made of hand-blown glass. Each glass is unique and signed by the glass artist. Available in several colours, call for more info.

Height of glass: ca. 110 mm Diameter of glass: Ø ca. 100 mm Energy efficiency category: B - D Socket: GY6,35 max. 12V/50 W

ArtNo.	version
2-274-1-3	white / chrome
2-274-2-3	black / chrome
2-274-1-9	white / silver matt
2-274-2-9	black / silver matt



### TRANSPARENT AND GLASS LIGHTING

0000



#### Pendant Queen

Adaptable to Magnet adapter, plate for installation through ceiling cut out, Decotrafo.

Made of hand-blown glass. Each glass is unique and signed by the glass artist. Height of glass: ca. 135 mm Diameter of glass: Ø ca. 120 mm Energy efficiency category: B - D Socket: GY6,35 max. 12 V/50 W

 Art.-No.
 version

 2-275-01-3
 white / chrome

 2-275-02-3
 black / chrome

 2-275-01-9
 white / silver matt

2-275-02-9 black / silver matt





### HOT AND GOLD



### **Pendant Naples LED**

Adaptable to Magnet adapter, plate for installation through ceiling cut out, Decotrafo.

Height of glass: 90 mm Diameter of glass: Ø 70 mm Energy efficiency category: A

### 5 W, 2800°K, 276 Lumen

<b>ArtNo.</b>	<b>version</b>
2-228-01-3	white / chrome
2-228-01-9	white/ siver matt
2-228-02-3	black / chrome
2-228-02-9	black/ siver matt
2-228-03-3	chrome / chrome

#### Transformer

 Halogen 60 W / LED 48 W (see fig. A)

 Art.-No.
 version

 6-610-12-3
 chrome


 6-610-12-9
 silver matt

### Halogen 150 W / LED 120 W (see fig. B) Art.-No. version 6-610-13-3 chrome (10) 13.0 itheram eth

6-610-13-9 silver matt

### Deco-Trafo LED 9 W (see fig. C)







### BEAUTIFUL CLASSIC COTTON AND LEATHER



**Pendant Ceres Single** Adaptable to Magnet adapter, plate for installation through ceiling cut out, Decotrafo.

Height: 100 mm Diameter: Ø 125mm Energy efficiency category: A

### 6 W, 2800°K, 341 Lumen

ArtNo.	version
2-231-01-3	white / chrome
2-231-01-9	white / silver matt

2-231-02-3 black / chrome 2-231-02-9 black / silver matt

#### Transformer

 Halogen 60 W / LED 48 W (see fig. A)

 Art.-No.
 version

 6-610-12-3
 chrome

 6-610-12-9
 silver matt

 Halogen 150 W / LED 120 W (see fig. B)


 Art.-No.
 version

 6-610-13-3
 chrome

 6-610-13-9
 silver matt

#### Deco-Trafo LED 9 W (see fig. C)





### NATURAL LIGHT

4-0





### Pendant Focus Single

Adaptable to Magnet adapter, plate for installation through ceiling cut out, Decotrafo.

Height of glass: 60 mm Diameter of glass: Ø 170 mm Energy efficiency category: B - D Socket: GY6,35 max. 12 V/50 W

Art.-No. version 2-289-11-3 white / chrome 2-289-11-9 white / silver matt

SCAN STUDIO LIGHTING CATALOGUE 2014

### MATT BEAUTIFUL GLASS



#### **Pendant Venus LED**

Adaptable to Magnet adapter, plate for installation through ceiling cut out, Decotrafo.

Diameter of glass: Ø 160 mm Height of glass: 80 mm Energy efficiency category: A

### 6 W, 2800°K, 341 Lumen

Art.-No.version2-233-01-3white / chrome2-233-01-9white / silver matt

#### Transformer

 Halogen 60 W / LED 48 W (see fig. A)

 Art.-No.
 version

 6-610-12-3
 chrome

 6-610-12-9
 silver matt


 Value
 Value
 Version

 6-610-13-3
 chrome
 chrome

 6-610-13-9
 silver matt
 silver matt

Deco-Trafo LED 9 W (see fig. C)







### MATT BEAUTIFUL GLASS

# **)**- 0 ●



#### Pendant Miami Single

Adaptable to Magnet adapter, plate for installation through ceiling cut out, Decotrafo.

Height of glass: 180 mm Diameter of glass: Ø 90 mm Energy efficiency category: B - D Socket: GY6,35 max. 12 V/50 W

 Art.-No.
 version

 2-772-01-3
 white / chrome

 2-772-01-9
 white / silver matt





### ACCESSORIES



**New Magnet adapter** for pendant - easy to mount available from June.

 Art.-No.
 version

 4-424-20-3
 chrome / black

 4-424-20-9
 silver matt / grey



Middle power feedArt.-No.version4-424-40-3chrome4-424-40-9silver matt



Magnetline track Art.-No. version

 Art.-No.
 vi

 3-307-10-3
 c

 3-307-15-3
 c

 3-307-20-3
 c

 3-307-10-9
 si

 3-307-15-9
 si

 3-307-20-9
 si

chrome 100 cm chrome 150 cm chrome 200 cm silver matt 100 cm silver matt 150 cm silver matt 200 cm

### Connector

straight / conductive

 Art.-No.
 version

 4-424-45-3
 chrome

 4-424-45-9
 silver matt



Uni-Connector conductive Art.-No. vers

**Art.-No.** version 4-424-83-3 chrome 4-424-83-9 silver matt



Flex-Connector horizontal, conductive

 Art.-No.
 version

 4-424-80-3
 chrome

 4-424-80-9
 silver matt



T-Connector/ Power feed conductive Art.-No. version 4-424-60-3 chrome

silver matt



Wire suspension Length 2 m. Set with 2 pcs. Suspensions without mounting bracket.

 Art.-No.
 version

 4-424-15-3
 chrome

 4-424-15-9
 silver matt



Flex-Connector vertical, conductive

4-424-60-9

 Art.-No.
 version

 4-424-81-3
 chrome

 4-424-81-9
 silver matt

### ACCESSORIES



### Mounting bracket standard

Art.-No. version 4-424-02-3 chrome / black 4-424-02-9 silver matt / grey



#### Mounting bracket luxury Art.-No. version 4-424-06-3 chrome

4-424-06-9 silver matt

Kit - Mounting bracket luxury

• 2 brackets and accessories

• 2 end caps, one for power feed

version

chrome

version

version

4-424-01-3 chrome / black 4-424-01-9 silver matt / grey

consisting of following parts:

4-424-07-9 silver matt

Suspension standard

turning and pivoting Lenght: 65 mm

End cap standard

4-424-30-2 black

4-424-30-9 grey

Art.-No.

Art.-No.

Art.-No.

4-424-07-3



### Kit - Mounting bracket standard

consisting of following parts:

• 2 brackets and accessories

• 2 end caps, one for power feed

Art.-No. version 4-424-05-3 chrome / black 4-424-05-9 silver matt / grey



Suspension standard Lenght: 120 mm

Art.-No. version 4-424-00-3 chrome / black 4-424-00-9 silver matt / grey



End cap standard for power feed Art.-No. version 4-424-31-2 black

4-424-31-9 grey

End cap luxury

for power feed

4-424-33-3 chrome 4-424-33-9 silver matt

version

Art.-No.





End cap luxury Art.-No. version 4-424-32-3 chrome

4-424-32-9 silver matt

68

### **Magnetline Accessories**





Mounting plate for pendants or spots, for installation through ceiling cut out Art.-No. version

4-400-04-3 chrome / black 4-400-04-9 silver matt / grey



Deco-Trafo 105 W for pendants

Art.-No. version 6-605-10-3 chrome 6-605-10-9 silver matt



Mounting bracket for pendants Art.-No. version 4-412-00-3 chrome



Deco-Trafo 9 W LED for pendants Art.-No. version

6-607-09-3 chrome 6-607-09-9 silver matt



Transformer Magnet 150 W for Magnetline

Art.-No. version 6-610-11-3 chrome 6-610-11-9 silver matt



Transformer Halogen 60 W / LED 48 W for Magnetline Art.-No.

version 6-610-12-3 chrome 6-610-12-9 silver matt



Transformer Magnet 105 W for Magnetline

Art.-No. version 6-610-10-3 chrome 6-610-10-9 silver matt 6-615-10-3 chrome (Touch) 6-615-10-9 silver matt (Touch)

Transformer Halogen 150 W / LED 120 W for Magnetline

Art.-No. version 6-610-13-3 chrome 6-610-13-9 silver matt



Transformer Halogen 200 W / LED 100 W Art.-No. version 6-680-20-1



Order your kit today - all set to go.

Scan Studio Lighting ApS Tel.: +45 63 41 88 88 I@scanstudio.dk www.scanstudiolighting.dk



### KITS ALL SET TO GO ...

#### Kit Queen

ArtNo.	version
1-276-01-3	white / chrome
1-276-02-3	black / chrome



#### Kit Unica

ArtNo.	version
1-271-01-3	white / chrome
1-271-02-3	black / chrome



Kit Focus



## **Magnetline Kits**











#### Kit Eta LED Magnet

4 x 3 Watt	
ArtNo.	version
1-506-12-3-3	chrome
1-506-12-9-9	silver matt

### Kit Ledion LED Magnet

3 x 6 Watt	
ArtNo.	version
1-224-02-3	chrome
1-224-02-9	silver matt

### Kit Ledion LED Magnet

3 x 7 Watt, <b>(</b>	dimmable
ArtNo.	version
1-224-03-3	chrome
1-224-03-9	silver matt

#### Kit Eleven Magnet

ArtNo.	version
1-225-25-3	chrome
1-225-25-9	silver matt

## KITS ALL SET TO GO ...

#### Kit Mini Queen Magnet

ArtNo.	version
1-221-71-3	white / chrome
1-221-72-3	black / chrome
1-221-71-9	white / silver matt
1-221-72-9	black / silver matt

#### Kit Unica Mini Magnet

ArtNo.	version
1-274-1-3	white / chrome
1-274-2-3	black / chrome
1-274-1-9	white / silver matt
1-274-2-9	black / silver matt

#### Kit Mac I

ArtNo.	version
1-224-01-3	chrome
1-224-01-9	silver matt

#### Kit Mac II

ArtNo.	version
1-224-00-3	chrome
1-224-00-9	silver matt

#### Kit Eta Magnet

ArtNo.	version
1-506-12-3	chrome
1-506-12-9	silver matt











## **Magnetline Kits**





### Kit Polo Magnet

ArtNo.	version
1-506-40-3	chrome
1-506-40-9	silver matt

### Kit Cool Magnet

ArtNo.	version
1-506-33-3	clear / chrome
1-506-33-9	clear / silver matt

### Kit Malou Magnet

ArtNo.	version
1-506-21-01-3	white / chrome
1-506-21-01-9	white / silver matt















**Spot Magnet Basic** for Microline and Magnetline Socket: GY6,35 max. 12 V/35W Energy efficiency category: B - D Dimensions: 110 x 160 mm

 Art.-No.
 version

 2-220-01-3
 chrome

 2-220-01-9
 silver matt

#### Spot Magnet LED Basic

for Microline, 1 Watt. 2 Optics included 10° and 18° Dimensions: 80 x 60 mm Energy efficiency category: A

Art.-No. version 2-220-02-3 chrome

#### Microline system

Microline track (see fig. A)Art.-No.version3-308-10-3chrome 1 m3-308-15-3chrome 1,5 m3-308-20-3chrome 2 m3-308-10-9silver matt 1 m3-308-15-9silver matt 1,5 m3-308-20-9silver matt 2 m

**Microline mounting bracket** (see fig. B) Length: 6 mm

Art.-No.version4-425-10-3chrome / transparent4-425-10-9silver / transparent

Microline suspension (see fig. C)turning and pivoting, length: 65 mmArt.-No.version4-424-90-3chrome / transparent4-424-90-9silver / transparent

**LED-Converter 1-30 W** (see fig. D) **Art.-No.** 6-680-03-1









# PROLINE SYSTEM 230V

- designed for everyday life



Electric power, 230V, the standard system for most homes.

No Tranformer is needed, but you have to turn of all electric power, whenever you wish to change your lighting in the rail system.

This rail system comes in 3 colours: Black, silver and white.

The rails can be angled in 90 degrees and only on regular surfaces.

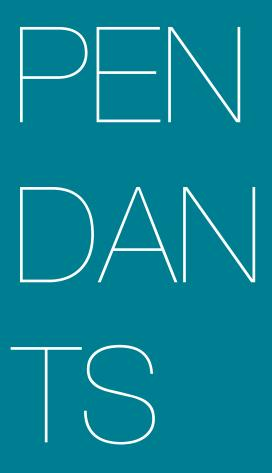
Contact us for your specific measurements, and we will help you design your rail system.

Scan Studio Lighting ApS Tel.: +45 63 41 88 88 I@scanstudio.dk www.scanstudiolighting.dk

Rail sytem Proline 230V



No Transformer needed.
Rail system available in three colours: Black, white and silver.





Contact us for further details.

Scan Studio Lighting ApS Tel.: +45 63 41 88 88 I@scanstudio.dk www.scanstudiolighting.dk



## NEW COLOURS AND SHAPES

EACH PENDANT GIVES A BEAUTIFUL LIGHT. MADE FOR THE PROLINE SYSTEM BY SCAN STUDIO LIGHTING



## THE NEW LOOK







Pendant Saturn

Included canopy, adaptable for Proline system 230V.

Height: 270 mm Diameter: Ø 280 mm Energy efficiency category: A<sup>+</sup> - D Socket: E27 max. 75 W

Art.-No. version 2-279-02-1 white/gold

88

## NEW NORDIC STYLE





**Pendant Zaron** Included canopy, adaptable for Proline system 230V.

Height: 230 mm Diameter: Ø 280 mm Energy efficiency category: A<sup>+</sup> - D Socket: E27 max. 75 W

 Art.-No.
 version

 2-279-03-2
 black / red cable

 2-279-03-6
 copper

SCAN STUDIO LIGHTING CATALOGUE 2014

## RETRO COLOURS

Pendant Lavoro

Included canopy, adaptable for Proline system 230V. Available in several colours, call us for more info.

Height: 200 mm Diameter: Ø 370 mm Energy efficiency category: A<sup>+</sup> - D Socket: E27 max. 75 W

Art.-No.version2-279-04-1white2-279-04-2black2-279-04-6cooper





## HAND BLOWN GLASS



**Pendant Unica Proline** for Proline system 230V.

Made of hand-blown glass. Each glass is unique and signed by the glass artist. Available in several colours, call us for more info.

Height of glass: ca. 150 mm Diameter of glass: Ø ca. 150 mm Energy efficiency category: A<sup>+</sup> - D Socket: G9 max. 35 W

 Art.-No.
 version

 2-251-01-3
 white / chrome

 2-251-02-3
 black / chrome

## DANISH DESIGN



Pendant Unica Mini Proline for Proline system 230V. Made of hand-blown glass. Each glass is unique and signed by the glass artist. Available in several colours, call us for more info.

Height of glass: ca. 110 mm Diameter of glass: Ø ca. 100 mm Energy efficiency category: A<sup>+</sup> - D Socket: G9 max. 35 W

 Art.-No.
 version

 2-252-01-3
 white / chrome

 2-252-02-3
 black / chrome

SCAN STUDIO LIGHTING CATALOGUE 2014

## HAND BLOWN GLASS







## **Pendant Queen Proline** for Proline system 230V.

Made of hand-blown glass. Each glass is unique and signed by the glass artist. Available in several colours, call us for more info.

Height of glass: ca. 135 mm Diameter of glass: Ø ca. 120 mm Energy efficiency category: A<sup>+</sup> - D Socket: G9 max. 35 W

 Art.-No.
 version

 2-256-01-3
 white / chrome

 2-256-02-3
 black / chrome



## CLEAN AND CLASSIC



**Pendant Miami Proline** for Proline system 230V.

Height of glass: 180 mm Diameter of glass: Ø 90 mm Energy efficiency category: A<sup>+</sup> - D Socket: G9 max. 35 W

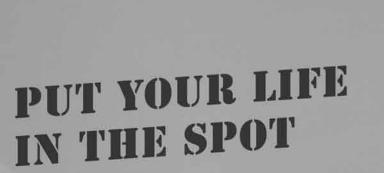
Art.-No. version 2-254-01-3 white / chrome





Contact us for further details.

Scan Studio Lighting ApS Tel.: +45 63 41 88 88 I@scanstudio.dk www.scanstudiolighting.dk





## HAND BLOWN GLASS



**Spot Unica Mini Proline** for Proline system 230V.

Made of hand-blown glass. Each glass is unique and signed by the glass artist.

Height of glass: 110 mm Diameter of glass: Ø 100 mm Energy efficiency category: A<sup>+</sup> - D Socket: G9 max. 35 W

ArtNo.	version
2-252-01-3	white / chrom
2-252-02-3	black / chrom

## ... AND DANISH DESIGN



**Spot Mini Queen Proline** for Proline system 230V. Made of hand-blown glass. Each glass is unique and signed by the glass artist.

Height of glass: 60 mm Diameter of glass: Ø 80 mm Energy efficiency category: A<sup>+</sup> - D Socket: G9 max. 35 W

 Art.-No.
 version

 2-253-01-3
 white /chrom

 2-253-02-3
 black /chrom



## SPOTS ARE ON



**Spot Eta Proline** for Proline system 230V Energy efficiency category: A<sup>+</sup> - D Socket: GU10 LED or Halogen max. 35 W

**Art.-No. v** 2-250-00-1 v 2-250-00-9 s

**version** white silver

**Spot Ledion Proline** for Proline system 230V Energy efficiency category: A<sup>+</sup> - D Socket: GU10

LED or Halogen max. 35 W

Art.-No.version2-250-01-1white2-250-01-9silver





## ACCESSORIES



## Proline track 100 cm Art.-No. version 3-310-10-1 white 3-310-10-2 black 3-310-10-9 silver



#### **Ceiling clamp** for Proline system

**Connector** for Proline system

Art.-No.

4-410-05-1

 Art.-No.
 version

 4-410-04-1
 white

 4-410-04-2
 black

 4-410-04-9
 silver



## Proline track 200 cm Art.-No. version 3-310-20-1 white 3-310-20-2 black 3-310-20-2 silver

Power feed

Art.-No.

4-410-02-1

for Proline system

4-410-02-2 black

4-410-02-9 silver

version

white

Carles 3



### Adapter 230V for Proline system Art.-No. version

4-410-01-1 white 4-410-01-2 black 4-410-01-9 silver



## 3



4-410-05-9 silver
End cap
for Proline system

4-410-05-2 black

version

white

 Art.-No.
 version

 4-410-03-1
 white

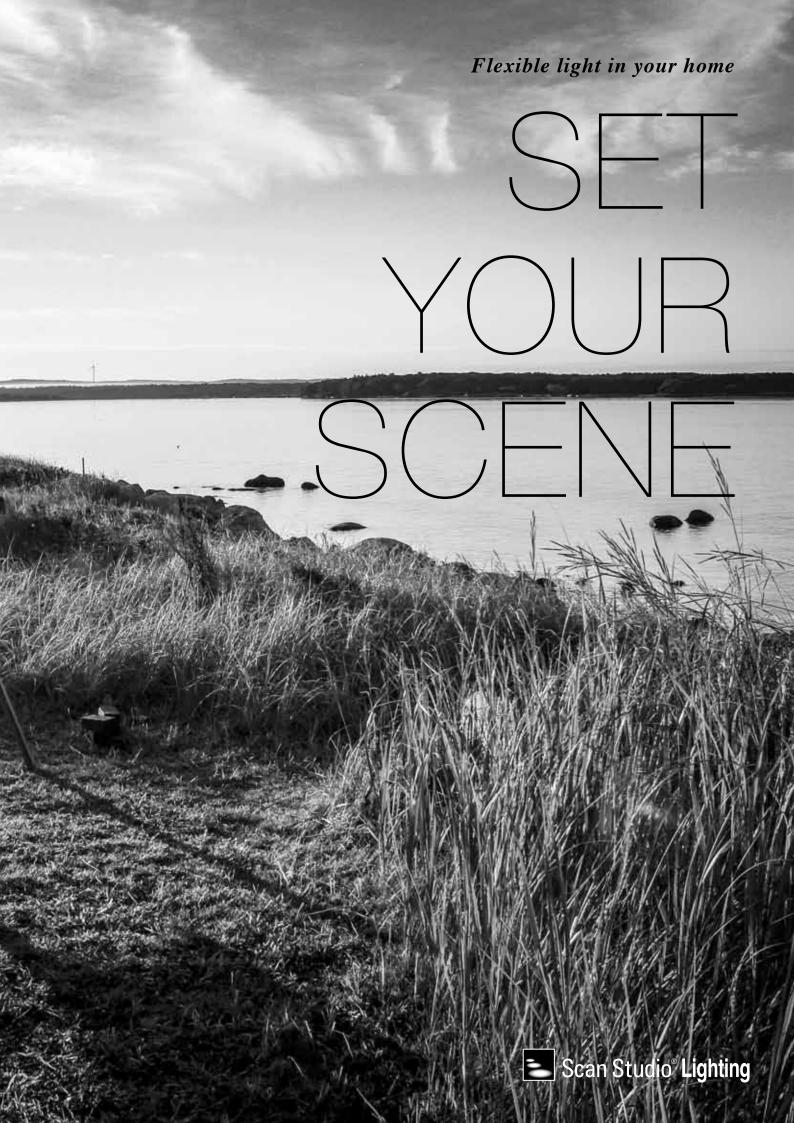
 4-410-03-2
 black

 4-410-03-9
 silver

## **L-connector** for Proline system







# OTHER LIGHTING PRODUCTS

230V lighting







Contact us for further details.

Scan Studio Lighting ApS Tel.: +45 63 41 88 88 I@scanstudio.dk www.scanstudiolighting.dk





## NEW DOWNLIGHT



**LED Downlight EASY white** Recessed luminaires, adjustable. Dimmable incl. Converter.

Diameter: Ø 100 mm Height: 60 mm Ceiling cutout: Ø 90 mm Energy efficiency category: A

**10 W, 2700°K, 626 Lumen Art.-No.** 2-215-04-1

**LED Downlight EASY** Build on ceiling /wall Dimmable incl. Converter Build on adjustable luminares

Diameter: Ø 100 mm Height: 105 mm Energy efficiency category: A

**10 W, 2700°K, 626 Lumen Art.-No.** 2-215-05-1





## LED DOWNLIGHT ALU



LED Downlight RA 9

Recessed luminaires, adjustable. Downlight Alu with 6.6 Bridgelux LED incl. Converter.

Diameter: Ø 92 mm Ceiling cutout: Ø 80 mm Recessed depth: 90 mm Energy efficiency category: A

**6,6 W, 3000°K Art.-No.** 2-510-01-9

#### LED Downlight SQ 9

Recessed luminaires, adjustable. Downlight Alu with 6.6 Bridgelux LED incl. Converter.

Dimensions: 100 x 100 mm Ceiling cutout: 85 x 85 mm Recessed depth: 110 mm Energy efficiency category: A

6,6 W, 3000°K

**6,6 W, 3000°K Art.-No.** 2-510-02-9





## LED DOWNLIGHT WHITE



#### LED Downlight RW 1

Recessed luminaires, adjustable. Downlight white with 6.6 Bridgelux LED incl. Converter.

Diameter: Ø 105 mm Ceiling cutout: Ø 98 mm Recessed depth: 78 mm Energy efficiency category: A

**6,6 W, 3000°K, 427 Lumen Art.-No.** 2-510-01-1

#### LED Downlight QI

Recessed luminaires, adjustable. incl. Converter - Dimmable.

Diameter: Ø 90 mm Ceiling cutout: Ø 75 mm Recessed depth: 33 mm Energy efficiency category: A

6 W, 3000°K, 270 Lumen Art.-No. 2-620-13-1







**LED Plafond PF 19** Surface mounted luminaires, easy to mount directly to 230V with diffused glass.

Diameter: Ø 190 mm Height: 42 mm

Light beam 108° Colour rendering index: RA>80 Energy efficiency category: A<sup>+</sup>

**12 W, 3000°K, 1200 Lumen Art.-No.** 2-511-01-1

#### LED Plafond PF 30

Surface mounted luminaires, easy to mount directly to 230V with diffused glass.

Diameter: Ø 300 mm Height: 42 mm

Light beam 110° Colour rendering index: RA>80 Energy efficiency category: A<sup>+</sup>

**26 W, 3000°K, 2000 Lumen Art.-No.** 2-511-02-1










**Square Wall LED** Wall lamps, white. easy to mount directly to 230V

Dimensions: 105 x 105 x 70 mm Energy efficiency category: A

**6 W, 2700°K, 269 Lumen Art.-No.** 2-215-01-1







**Bend Wall LED** Wall lamps, white. easy to mount directly to 230V

Dimensions: 120 x 200 x 70 mm Energy efficiency category: A

**7 W, 2700°K Art.-No.** 2-215-02-1







**Bend Wall Rounded LED** Wall lamps, white. easy to mount directly to 230V

Dimensions: 180 x 190 x 95 mm Energy efficiency category: A

**7 W, 2700°K Art.-No.** 2-215-03-1



## GLASS WALL LAMPS



#### Mini Queen Wall

with stainless steel backplate Dimensions: 90 x 170 x 140 mm Energy efficiency category: B - D Socket: GY6,35 max. 12 V/50 W, incl. transformer 70 W.

 Art.-No.
 version

 2-752-71-2
 glass white

 2-752-72-2
 glass black

#### Unica Mini Wall

with stainless steel backplate Made of hand-blown glass. Each glass is unique. Dimensions: 90 x 170 x 140 mm Energy efficiency category: B - D Socket: GY6,35 max. 12V /50 W, incl. transformer 70 W.

ArtNo.	version
2-274-03-1	glass white

2-274-03-2 glass black



## FLEXIBLE WALL LAMPS



#### Spot Mini Queen

Made of hand-blown glass. Each glass is unique. Height of glass: 60 mm Diameter of glass: Ø 80 mm Energy efficiency category: B - D Socket: GY6,35 max. 12 V/50 W incl. transformer 70 W.

 Art.-No.
 version

 2-221-71-3-1
 white / chrome

 2-221-72-3-1
 black / chrome

#### Spot Unica Mini

Made of hand-blown glass. Each glass is unique. Height of glass: 110 mm Diameter of glass: Ø 100 mm Energy efficiency category: B - D Socket: GY6,35 max. 12 V/50 W incl. transformer 70 W.

 Art.-No.
 version

 2-274-02-1-3
 white / chrome

 2-274-02-2-3
 black / chrome





Contact us for further details.

Scan Studio Lighting ApS Tel.: +45 63 41 88 88 I@scanstudio.dk www.scanstudiolighting.dk





## TURN ON THE LIGHTS



**Queen table** Height: 440 mm. Energy efficiency category: B - D Socket: GY6,35 max. 12 V/50 W

ArtNo.	version
2-221-71-3-2	white
2-221-72-3-2	black

Queen floor lamp Height: 1400 mm. Energy efficiency category: B - D Socket: GY6,35 max. 12 V/50 W

ArtNo.	version
2-221-71-3-3	white
2-221-72-3-3	black

Available in several colours, call us for more info.





## GET ON THE FLOOR



**Unica floor lamp** (see fig. A) Height: 1400 mm. Energy efficiency category: B - D Socket: GY6,35 max. 12 V/50 W

Art.-No.version2-271-00-3-1white2-271-00-3-2black

**Unica Mini floor lamp** (see fig. B) Height: 1400 mm. Energy efficiency category: B - D Socket: GY6,35 max. 12 V/50 W

ArtNo.	version
2-274-00-3-1	white
2-274-00-3-2	black

Available in several colours, call us for more info.

**Ceres floor lamp** (see fig. C) Height: 1400 mm. Energy efficiency category: B - D Socket: GY6,35 max. 12 V/50 W

ArtNo.	version
2-273-00-3-1	white
2-273-00-3-2	black



#### MATCHING TABLE LAMPS

**Unica Mini table** (see fig. A) Height: 440 mm. Energy efficiency category: B - D Socket: GY6,35 max. 12 V/50 W

Art.-No.version2-274-01-1-3white2-274-01-2-3black

**Ceres table** (see fig. B) Height: 440 mm. Energy efficiency category: B - D Socket: GY6,35 max. 12 V/50 W

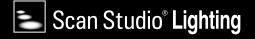
Art.-No.version2-244-01-3white2-244-02-3black

**Classic table** (see fig. C) Height: 440 mm. Energy efficiency category: B - D Socket: GY6,35 max. 12 V/50 W

 Art.-No.
 version

 2-247-11-3
 white





Scan Studio Lighting ApS Damgaardvej 2 Dk-5500 Middelfart

Tel.: +45 63 41 88 88 Fax: +45 63 41 88 00

l@scanstudio.dk www.scanstudiolighting.dk

# 

See you at Scan Studio Lighting



Scan Studio Lighting ApS Damgaardvej 2 Dk-5500 Middelfart

Tel.: +45 63 41 88 88 Fax: +45 63 41 88 00

l@scanstudio.dk www.scanstudiolighting.dk